# Sanitary partition wall type SV30 Cubicle system made of 30 mm chipboard







BEFORE WE **EXPECT TRUST FROM** OUR CUSTOMERS, WE PROVIDE EVIDENCE that's us!

### **ENVIRONMENT & SUSTAINABILITY**

Sustainable management and careful use of resources are a matter of course for us and part of our corporate philosophy. This basic idea is consistently integrated and lived in our work processes. We are proud to be the first certified manufacturer of partition systems and lockers in Germany to operate according to the FSC™ and PEFC guidelines.

#### PEFC - registered

We pay attention to a sustainable supply chain in which our products are procured under ecological, economic and socially just aspects.

#### FSC™ - certified

As the first certified manufacturer in the area of partition systems and lockers in Germany, we make an active contribution to the protection of our earth with this future-oriented procurement method. We supply almost our entire range from sustainable wood in accordance with the specifications of the FSC™.





On request the products are available with FSC™ certification

To certificate >

#### TÜV NORD GS TESTED SAFETY that's us!

Tested and certified by TÜV NORD these products meet the requirements of the Product Safety Act ProdSG § 21 Registration No. 44 329 14148808



### MADE IN GERMANY

Our products are manufactured for you at the company site in Horhausen, Rhineland-Palatinate. This is the only way we can guarantee the high quality standards we set for our products.



#### **PREQUALIFIED** that's us!

We are registered in the list of pregualified construction companies with the number 010.049740, proving that we are qualified for the products and services we offer.



For listing >

### **INNOVATIVE & DESIGN-ORIENTED**

With our design-oriented and innovative products, we convince not only our customers, but also national and international committees.













## The economic solution for dry rooms.

The Schäfer cubicle system type SV30 made of melamine resin coated chipboard is the right choice if a stable and easy-care system type in basic design is required. It is the ideal toilet partition wall system for dry sanitary areas.









### Interesting facts about SV30

### WC partition walls made of 30 mm thick chipboard

- A stable and easy-care partition wall
- Suitable for dry rooms
- ABS strips in the same colour as the panels
- Easy to clean and maintenance construction
- Large variety of decors and colours
- System will be produced acc. to the building site dimension

### **Privacy screens**

- Wall-mounted privacy screens
- Made of 30 mm thick chipboard
- ABS strips and panels in the same colour
- Installed with durable aluminium holders
- Wall-mounted structures without bottom support feet are particularly hygienic, since floor cleaning can then be faster and more efficient
- Wide range of colors available
- Motif prints are optionally available
- Privacy screens will be produced acc. to the building site dimension

### Features type SV30

### Supports:



• Stainless steel supports, height-adjustable



• Aluminium supports, height-adjustable, price neutral

### Hinges:



- Stainless steel hinge with high-performance polymer
- Treads guarantee absolute freedom from maintenance
- The doors can be shut quietly



- Stainless steel rising hinge
- Doors with self-closing hinges are optional available

### Variations of accessories type SV30

### Hardware:



Aluminium door handle Schäfer AL7050



Stainless steel door handle Schäfer ES6050



Nylon door handle Schäfer N8051



Aluminium one hand door knob INSAFE



Aluminium push handle SLIDESAFE

### **Buffer and hooks:**



Aluminium buffer Schäfer AL7015



Stainless steel buffer Schäfer ES6015



Nylon buffer Schäfer N8015



Aluminium hook Schäfer AL7011



Stainless steel hook Schäfer ES6011



Nylon hook Schäfer N8010

To the push handle SLIDESAFE >

To the sanitary accessories >

### Colours type SV30 Panels: 1001 1002 1004 4001 2003 2005 2006 Limonengrün Weiß Silbergrau Anthrazit Aluminiumgrau Arktis Rot Metallic ABS-strips: 1001 1002 1004 4001 2001 2003 2005 Weiß Silbergrau Aluminiumgrau Goldgelb Rot Anthrazit Arktis Metallic 2006 2007 Ultramarinblau Limonengrün Special colours for panels, ABS strips and profiles in all RAL colours and special accessories Profiles: are available upon request. Ask us! There may be a difference between printed colours and real colours.

RAL 7038

Achatgrau

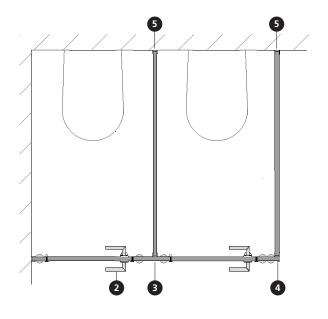
RAL 9010

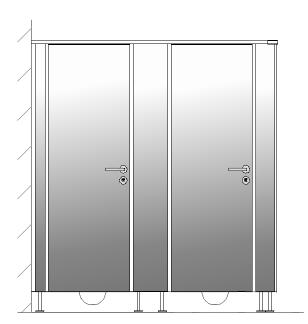
Reinweiß

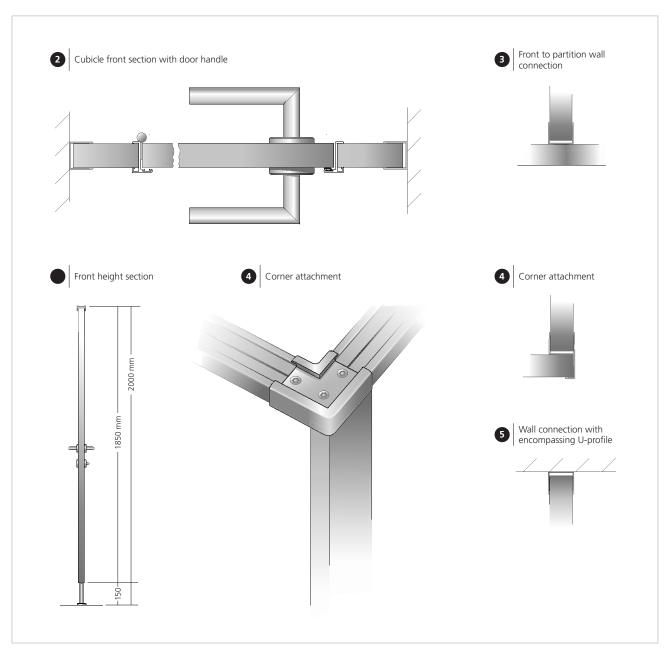
E6/EV1

Eloxiert

### Technical design of cubicle system type SV30







We reserve the right to make technical alterations.

















